

# STUDIO

UNIT SIZE (FROM - TO)	SQM	SQFT
INTERNALAREA	33	352
EXTERNALAREA	4 - 15.3	42 - 165
TOTALAREA	37 - 48	394 - 517

LEVELS	SERIES	
1	1, 2, 3, 14, 16, 17	
2 to 10	3, 4, 16, 18, 20	
11	2, 14, 16, 18, 19	



Floor plan numbers, square footage, and floor plans are approximate. Final dimensions, square footage and floor plans may vary or may be mirrored. Balcony area varies depending on location of unit on the floor.

# 1 BEDROOM SUITE

UNITSIZE	SQM	SQFT
INTERNALAREA	53	565
EXTERNALAREA	6	68
TOTALAREA	59	633

LEVELS	SERIES
1	4, 6, 8, 10, 12
2 to 10	6, 8, 10, 12, 14
11	4, 6, 8, 10, 12

Floor plan numbers, square footage, and floor plans are approximate. Final dimensions, square footage and floor plans may vary or may be mirrored. Balcony area varies depending on location of unit on the floor.



Floor plan numbers, square footage, and floor plans are approximate. Final dimensions, square footage and floor plans may vary or may be mirrored. Balcony area varies depending on location of unit on the floor.

**د** 

# **1 BEDROOM** PREMIUM

UNIT SIZE (FROM - TO)	SQM	SQFT
INTERNALAREA	66	707 - 710
EXTERNALAREA	6 -22	65 - 237
TOTALAREA	72 - 88	772 - 947

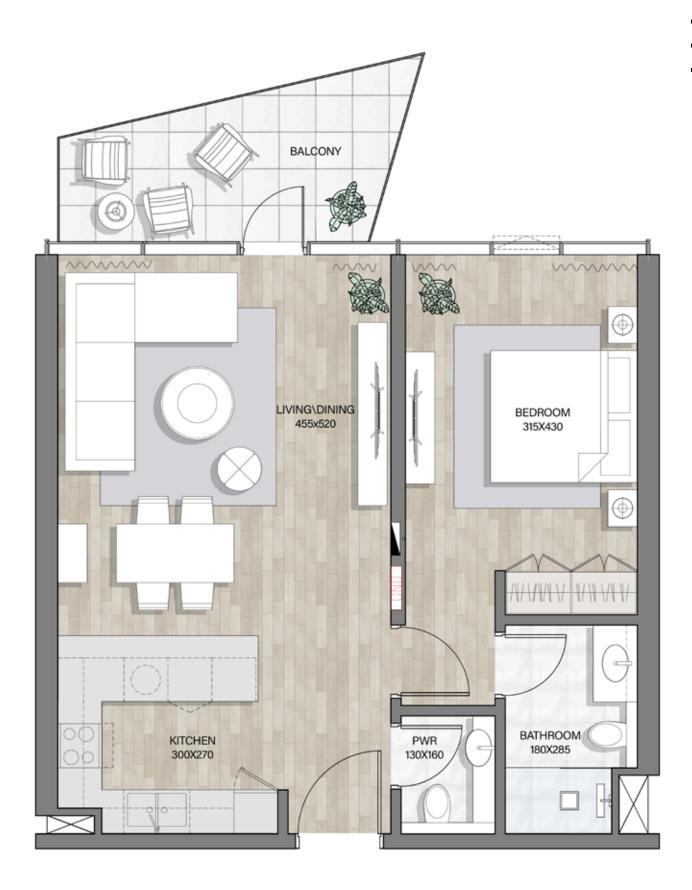
LEVELS	SERIES	
1	5, 7, 9, 11, 13, 15, 18	
2 to 10	2, 5, 7, 9, 11, 13, 15, 21	
11	3, 5, 7, 9, 11, 13, 15	





UNIT SIZE (FROM - TO)	SQM	SQFT
INTERNALAREA	66	707
EXTERNALAREA	9 - 28	98 - 300
TOTALAREA	806 - 1008	75 - 94

LEVELS	SERIES	
Ground Level	1 - 5	
Upper Ground Level	1 - 5	



Floor plan numbers, square footage, and floor plans are approximate. Final dimensions, square footage and floor plans may vary or may be mirrored. Balcony area varies depending on location of unit on the floor.

# 2 BEDROOM CORNER

UNIT SIZE (FROM - TO)	SQM	SQFT
INTERNALAREA	99	1067
EXTERNALAREA	9 - 10	100 - 107
TOTALAREA	108 - 109	1167 - 1173

LEVELS	SERIES	
2 to 10	1, 19	

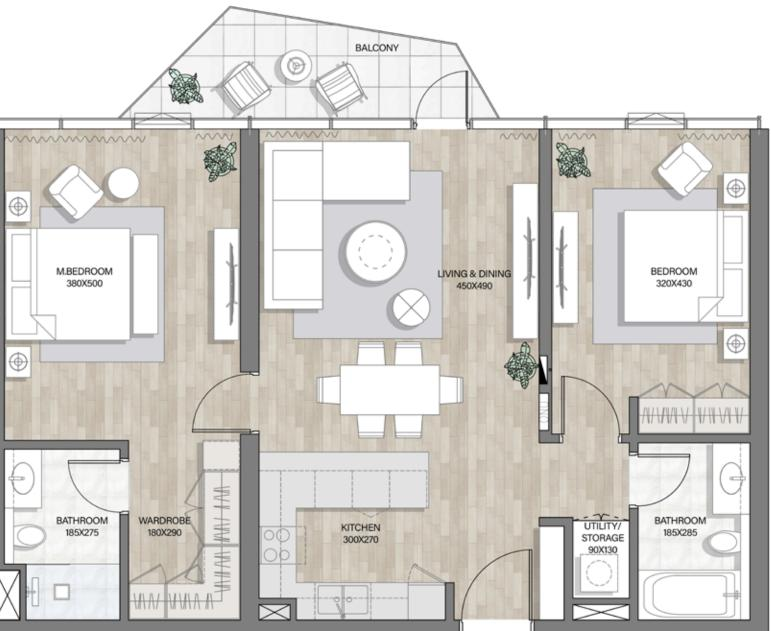
Floor plan numbers, square footage, and floor plans are approximate. Final dimensions, square footage and floor plans may vary or may be mirrored. Balcony area varies depending on location of unit on the floor.



## 2 BEDROOM HOLIDAY

UNIT SIZE (FROM - TO)	SQM	SQFT
INTERNALAREA	99	1060
EXTERNALAREA	7 - 8	79 - 83
TOTALAREA	97	1139 - 1143
LEVELS	SERIES	
2 to 10	17	
11	17	7

Floor plan numbers, square footage, and floor plans are approximate. Final dimensions, square footage and floor plans may vary or may be mirrored. Balcony area varies depending on location of unit on the floor.



BEDROOM

N



UNIT SIZE (FROM - TO)	SQM	SQFT
INTERNAL AREA	113	1216
EXTERNALAREA	38	409
TOTALAREA	151	1625

LEVELS	SERIES
11	1, 20

Floor plan numbers, square footage, and floor plans are approximate. Final dimensions, square footage and floor plans may vary or may be mirrored. Balcony area varies depending on location of unit on the floor.



### GROUND



1 BEDROOM CHALET RETAIL

Floor plan numbers, square footage, and floor plans are approximate. Final dimensions, square footage and floor plans may vary or may be mirrored. Balcony area varies depending on location of unit on the floor.

## UPPER GROUND



1 BEDROOM CHALET LOBBY RETAIL

### LEVEL1

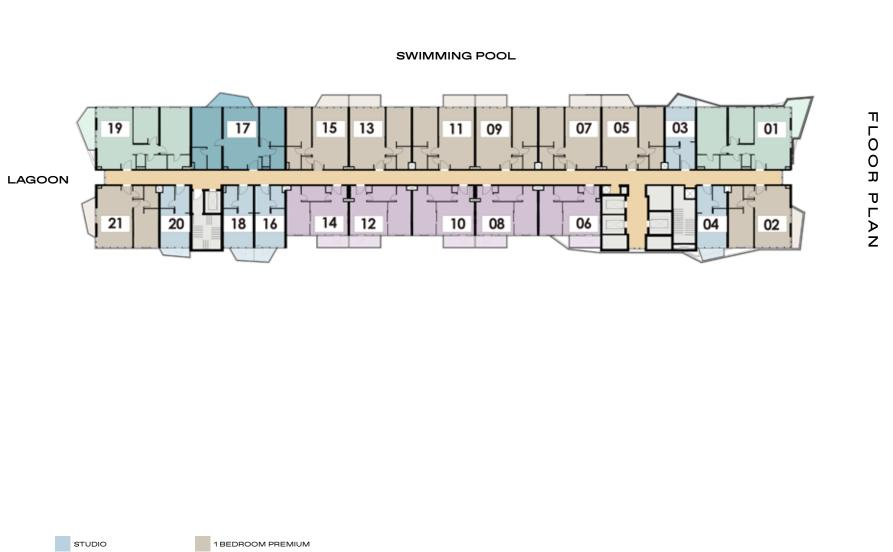




STUDIO 1 BEDROOM PREMIUM

1 BEDROOM SUITE AMENITIES

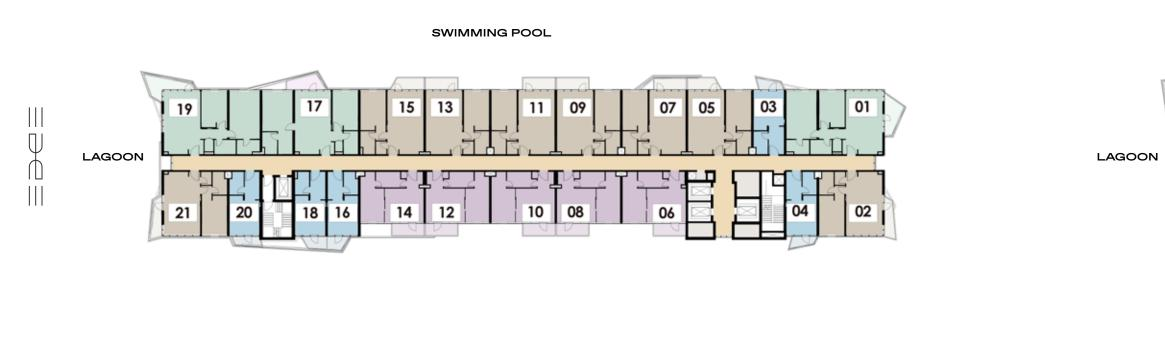
Floor plan numbers, square footage, and floor plans are approximate. Final dimensions, square footage and floor plans may vary or may be mirrored. Balcony area varies depending on location of unit on the floor. 1 BEDROOM SUITE



Floor plan numbers, square footage, and floor plans are approximate. Final dimensions, square footage and floor plans may vary or may be mirrored. Balcony area varies depending on location of unit on the floor.

2 BEDROOM HOLIDAY

2 BEDROOM CORNER



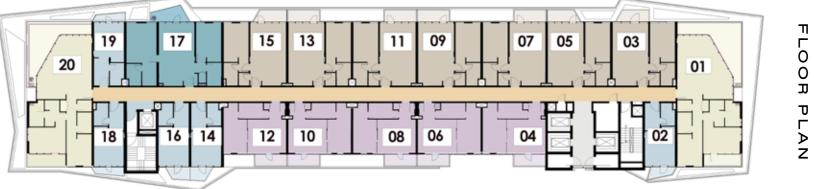
STUDIO 1 BEDROOM PREMIUM

1 BEDROOM SUITE 2 BEDROOM

Floor plan numbers, square footage, and floor plans are approximate. Final dimensions, square footage and floor plans may vary or may be mirrored. Balcony area varies depending on location of unit on the floor.

#### LEVEL 11





STUDIO 1 BEDROOM PREMIUM 1 BEDROOM SUITE 2 BEDROOM HOLIDAY 2 BEDROOM PENTHOUSE

Floor plan numbers, square footage, and floor plans are approximate. Final dimensions, square footage and floor plans may vary or may be mirrored. Balcony area varies depending on location of unit on the floor.

Ш